ADAPTIVE TechMemo

#00-0002

PRIORITY: No

Normal

DATE:

January 11, 2000

TITLE:

ALPHA Solar RS 232 Connection

ECO REFERENCE:

PRODUCT(S)
AFFECTED:

ALPHA Solar series

SUMMARY:

This document shows how some owners of Solar series signs may choose to configure their signal wire installation through the available RS-232 (serial) port connection. 25- and 50-foot RS232 data cables (available through Adaptive) require a slight modification that allows direct connection between the terminal strip inside the sign's power supply enclosure and a PC's COM (serial) port.

Introduction

Direct connection of a single ALPHA Solar sign through the RS232 (serial) port requires a specially modified data cable. Wherever the maximum 50 foot distance limitation for serial port communication is not exceeded, this configuration remains a practical alternative to the standard RS-485/converter box interface.

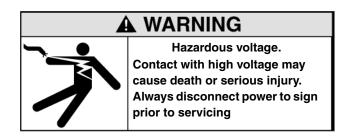
NOTE: Because the signal strength of data communication through an RS-232 configuration "drops", or degrades, in direct proportion to increased distance, installed cable length should never exceed 50 feet. You may combine two 25-foot serial cables, or use one 50 foot cable, but please do not disregard the restrictions inherent to this type of installation by attempting to cable together extensions that exceed useful limits.

Required materials

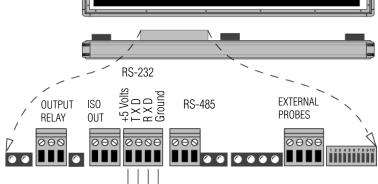
Quantity	Description
See NOTE, above	6-conductor RS-232 data cable w/ferrite protector (part # 1088-8625, 25 foot/# 1088-8627, 50 foot.)
1	25 pin sub-D/to 6 position RJ11 adapter (part # 4370-0001C)
	9 pin sub-D/to 6 position RJ11 adapter (part # 1088-9108)

Installation

1. Before starting any work, disconnect power from the sign.



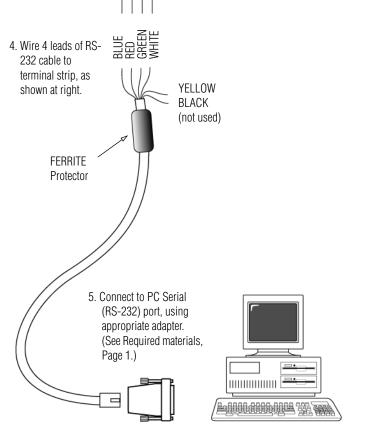
2. Unscrew the 8 fasteners at the bottom of the power supply enclosure and remove the access panel.



3. Cut off the jack from the end of the RS-232 cable that has the ferrite protector.



NOTE: the RS-232 cable may be routed through the coupling at the side of the power supply enclosure (to make a permanent installation), if required.



Further information

For ordering and technical questions, contact Customer Service at 1-800-558-7022.

2 of 2 TechMemo #00-0002